This paper not to be cited without prior reference to the author

Internetional Council for the Exploration of the Sea

C.M. 1977/ K:15

Shellfish and Benthos Committee



Digitalization sponsored by Thünen-Institut

SOME ASPECTS ON BIOLOGY OF NORWAY LOBSTER (<u>Nephrops norvegicus</u>) FROM THE CATALAN AREA

8Y

F. Sardá \* and I. Caballín

# INTRODUCTION

Information on the biology of the Norway lobster in the Western Mediterranean is very limited, however, some data of the relative importance on the biology were give by F. BUEN (1916) and VIVES and SUAU (1963), with detail on size composition and sex ratio in the continental shelf of Castellón (N.E. of Spain).

This paper presents new data of <u>Nephrops norvegicus</u> on size distribution, sex ratio and frequency of moulting as a preliminary results of a more important work dealing with physiologycal aspacts of the moult.

\* Instituto de Investigaciones Pesqueras. Pº Nacional s/n Barcelona. España. (Spain).

#### MATERIAL AND METHODS

Samples were obtained from the comercial catches by the fishing boats in the Barcelona area ( N.E. of Spain ). Fishing operations for this porposses were carried out at 200 fathoms depth.

The samples cover the period from January to October 1974. There is a lack of data for specimens longer than 18 cm., this being the consequence the comercial procedence of samples.

Each one of the specimens was sized total length to the nearest O'5 cm. measured from the tip of the rostrum to the hinder edge of the telson.

The sexual development in females was classified by disection of the animal into six diferents stages acording to Farmer (1974)

The moult were reconized by the presence of the gastroliths and his very soft condition of his caparace.

#### RESULTS

1.- Size-Frequency distribution.

The size frequency histograms for the samples are represented in fig. 1; for both females and males toghether, and summarized in table I.

There are not diferences in the mean size of the females and males. The mean size is 9'7 cm.; the usual size is comprised between 8 and 11 cm. with a peak at the 10 cm.

The variations on the females and males caugth are shown in fig. 2. The percentage of the females is more elevated in spring time , this period being in relation with the reproductive time.

# 2.- Reproduction

Norway lobster shows significative variations in its breeding cycle. Figle.redo and Thomas (1966) found considerable differences in the size of first maturity in females, the spawning frequency and the incubation period.

The maturity period in the Catalan area begins on May and finish on July-August. The period of eggs-carried is during August, Setember and October.

The size at first maturity, in females, can be found nearly at 8 cm.(fig. 3), this figure shows us that the first who mature are the largest (May-June-July) and also that the smallest ones mature later (June-July-August).

# 3.- Moult

The percentage of muolting Norway lobsters in the monthly samples are shown in fig. 4. Probably there are associated with sampling error, because are too small and very separatees in the time.

An increase in the percentage of the moulting specimens was observed in both sexes from June to July. Males show two peaks of moulting activity (January-February and June-July) as in the females but with dif**e**rent intensity: the peak in June-July is stronger in males than in females and the peak of Jenuary-February is more attenuated.

### SUMARY AND CONCLUSIONS

This paper presents new data of <u>Nephrops norvegicus</u>, in the N.E of Spain (1974), on size distribution, sex ratio and frequency of moulting of a more important work dealing with physiologycal aspects of the moult.

The conclusions obtained in this study can be summaryzed as follows:

1.- The mean size of the population of Norway lobster in the Catalan area, was of 9'7 cm. The usual size is comprised between 8 and 11 cm. with a peak in the 10 cm.

2.- The percentage of the females , in the catches, is more elevated, that of the males, in spring time.

3.- The reproductive period extends from May to August and the eggs-carried period from August to October.

4.- The females sizes at the time of the first maturity is about 8 cm. This females mature later that the largest females.

55- Two moulting periods were observed: one from January to, February, for females, and other from June to August, for males.

# RESUME ET CONCLUSIONS

Cette note présente nouvelle information de <u>Nephrops norvegicus</u> dans le N.E. de Espagne (1974), en ce qui concerne la distribution des tailles, sex ratio et périodicité des mues, comme résultats préliminaires d'un travail plus important qui comprendra des aspects physiologiques de la mue.

De cet étude on peut entirer les conclusions suivantes:

1.- La taille moyenne de la population de <u>Nephrops norvegicus</u> dans la côte Catalane a été de 9'7 cm. Les tailles les plus abondants son comprises entre 8 et 11 cm., avec un maximum autour de 10 cm. 2.- Le pourcentage des femelles est supérieur à celui des máles pendant le printemps.

3.- La période de reproduction est compris entre Mai et Août et les femelles portent des œufs sur les pléopodes jusqu'à Octobre

4.- La taille à la première maturation sexuelle pour les femelles est à peu près sur les 8 cm. Les petites femelles commencent sa maturation un peut plus tard que les grandes femelles.

5.- La période de mue présente deux meximums: le première en Janvier-Février, pour femelles, et le second dès Join à Août pour mâles.

# REFERENCES

BUEN, F. 1916. "La cigala o maganto <u>Nephrops norvegicus</u> (L.)". Bol. Pesca, nº 1: 13-22.

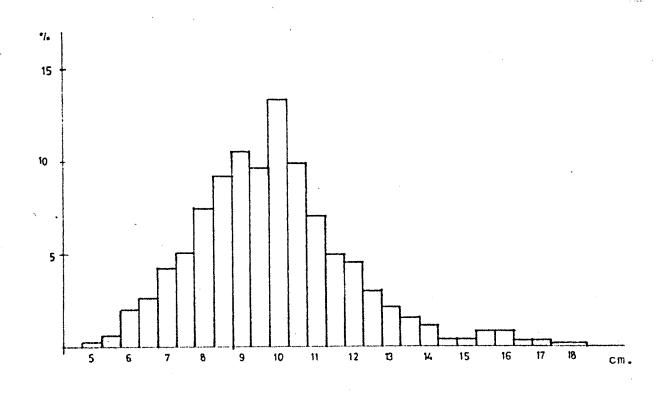
FARMER, A.S.D. 1973. "Age and growth in <u>Nephrops norvegicus</u> (Decapoda: Nephropidae)". Mar. Biol. nº 33: 315-325. - 1974. "Reproduction in <u>Nephrops norvegicus</u> (Decapoda: Nephropidae)". J. Zool. London, nº 174: 161-183.

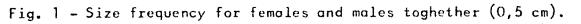
FIGUEIREDO, J.M. and THOMAS, H.J. 1967. "<u>Nephrops norvegicus</u> (Linna<sup>e</sup>us, 1758). Leach-a review". Oceanogr. Mar. Biol. Ann. Rev., nº 5: 371-407.

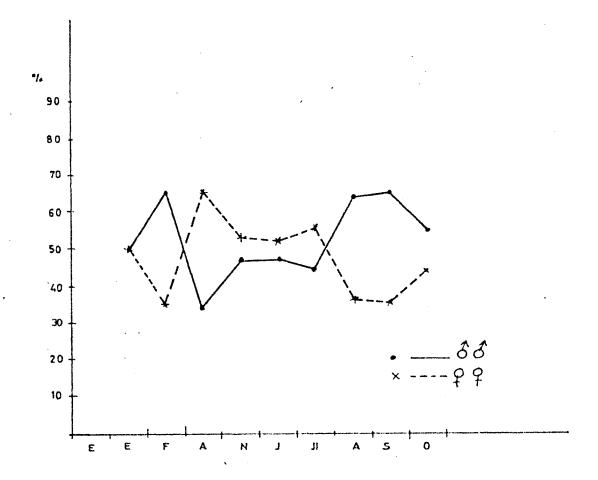
KARLOVAK, D. 1953. "An ecological study of <u>Nephrops norvegicus</u> (L.) of the higt Adriatic". Inst. Ocean. Ribarstvo, nº 5: 1-51 VIVES, F. and SUAU, P. 1963. "Note on the biology of <u>Nephrops</u> <u>norvegicus</u> (L.) var. <u>meridionalis</u> ZAR. off the coast of Vinaroz (West mediterranean)". Proc. gen. Fish. Com. Medit. nº 7: 329-335.

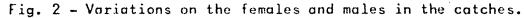
Months	Total numbe:	c	<b>Ç%</b>	mean 👌 size	mean size 🧣	910	<b>Q</b> >8 cm.	% ${\cal Q}$ matures	% ♀ carry-eggs
				ويتحمدون والمحاولات فليتما ومهام ويعتبهم مترو		1			
January	155	49 <b>*</b> 6	50′3	918	11*28	1.01	47	4*2	6*3
Fabruary	83	65*0	3419	11 • 94	9*25	0'53	12	-	-
April	95	3417	65 <b>°</b> 2	9151	10112	1187	59	5-1	-
May	135	46 <b>*</b> 6	5313	9169	10′40	1-14	50	8210	-
June	103	47 <b>1</b> 5	52 <b>°</b> 4	9129	9191	1.10	49	91 • 8	-
July	230	4319	5610	9137	9*20	1127	93	8419	-
August	158	63 <b>°</b> 2	· 36 <b>*</b> 7	10′02	9*06	0158	39	30*7	2015
Setember	91	64*8	3511	916	8*98	0154	22		36*3
October	197	55 <b>°</b> 3	44 6	10108	9'07	0′80	60	-	1510

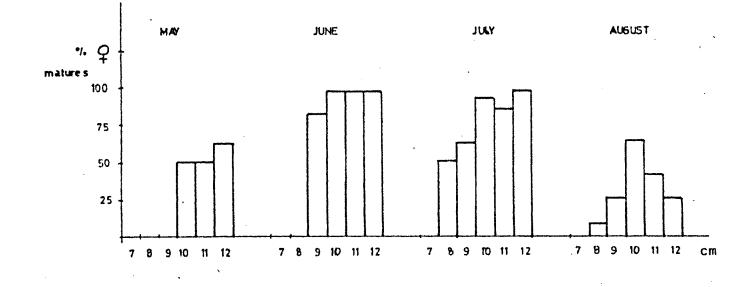
TABLE I .- Size frequency, mean size, sex ratio and mature and carry-eggs females.











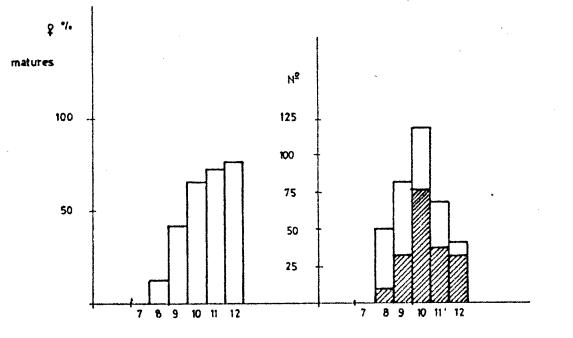
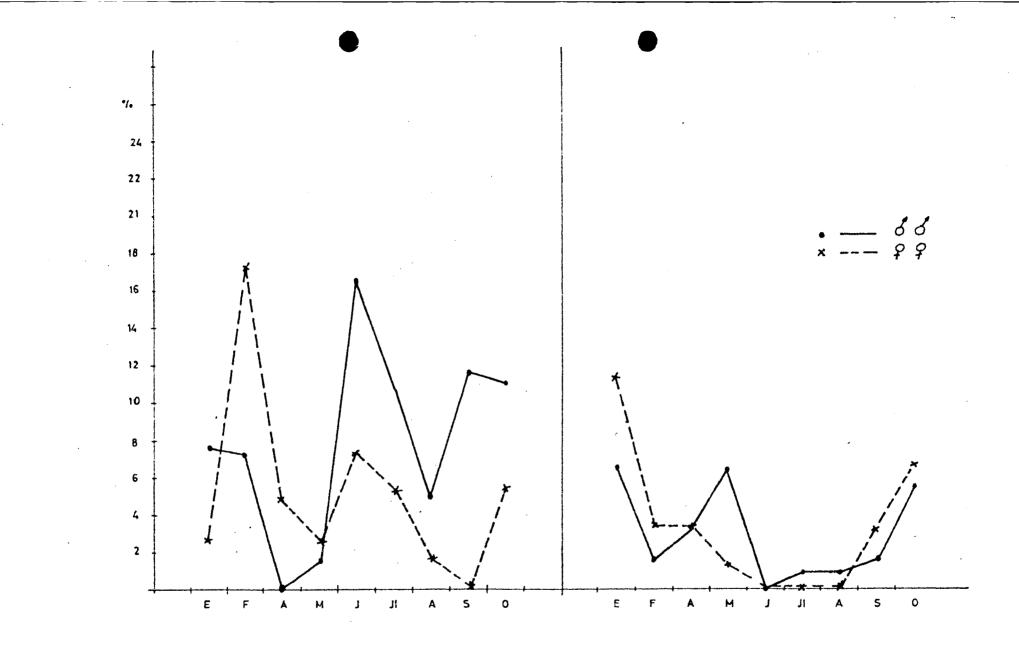



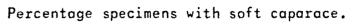
Fig. 3 - Above: Percentage of berried females during the reproductive period. Below: Total mature females.

total females

total mature females







.